Issue • March - April 2024

DESIGNEWS

For internal circulation only.



CONTENTS

Founder's Day Jaipur Design Week CAD Modeling Semiotics. Graphic Design Studio. Design Thinking Off The Clock with Varu Meet our Jurors Recommendations

	3
	4-6
	7-8
9	-12
13	3-14
	5-18
un Parihar	20
	21
	. 22

Celebrating JKO Founder

FOUNDER'S DAY

Held on November 23rd, this event marked educational milestones and **honored** the visionary founder, Shri Lakshmipat Singhania, on his 113th birth anniversary. Mr. Suresh Narayana, Chairman and Managing Director of @nestle.india, graced the occasion.

Mr. Narayanan witnessed the innovative initiatives of CCCT and AIC startups, highlighting the university's entrepreneurial ecosystem. The Student Exhibition showcased the brilliance of young minds.

A total of 191 students from various academic disciplines, including BBA, B. Tech, MBA, M.Tech, B.Des, M.Des, and PhD programs, were honored. Notably, six students received Gold Medals for outstanding academic and overall performance.

Mr. Suresh Narayanan's keynote address was both insightful and inspiring, drawing from his corporate experience. His presence added wisdom and motivation to the convocation, leaving a lasting impression on the graduating class.



Chief Guest: Shri Suresh Narayanan Chairman and Managing Director - Nestlé India Limited



JKLU board members & Chief guest at Design (Foundation) exhibit

Celebrating creativity, innovation & design **JAIPUR DESIGN WEEK**



A. Balasubramaniam, Raj Gopal Menon, Geetanjali and Ayush kasliwala at Sarita Sundar Book Launch in Anantaya



Prof. Dheeraj Sanghi and A. Balasubramaniam with Emerging Designer Awardee'24 : Danisha Mehta, a Desian Instructor at ONELAB College, a pioneer in the education of young learners with disabilities from low socioeconomic backgrounds.

Jaipur Design Week (JDW) 2024 was a **week-long** extravaganza that celebrated creativity, innovation, and the transformative power of design. The festival (10th-17th March) in Jaipur, Rajasthan, India, brought together a diverse community of designers, students, educators, professionals, and enthusiasts from across the globe.

JDW offered a rich tapestry of events and activities designed to engage, inspire, and empower participants: Open Studios, ThoughtSpot, Workshops, Panel Discussion, Exhibit D and Design Haat. We had incredible speakers to captivate the audience with their workshops: Sheldon Loyola , Priyanka and Baarish Date, Saurabh Singanapalli and Azeemah Saleem, Meerak Hang Subba, Margie Sastry, Jinal Doshi & Joseph Rajini Asir and Rajesh Prakash.

Our ThoughtSpot guests included: Prof. Vijay Kumar, Sonali Rastogi, Anuj Sharma, Oni Sen, Pratiti Sachdev & Sarita Sundar. The prestigious award ceremony honored Danisha Mehta for her outstanding contributions to design education and empowerment. Danisha's dedication to empowering young learners with disabilities through creative curriculum development exemplified the spirit of innovation and inclusivity.



Comic Making Workshop by Margie Shastry (Former Associate Editor at Tinkle Comics)



Urban Sketchers, visit to Jantar Mantar



Spatial AR VR Design Talk by Punit Chawla (Founder at Design UI/UX Design School)







Curious case of Button Masala Workshop by Anuj Sharma

Exhibition showcased student projects and immersive design installations


Immersive installation by Interaction Design students

Product Design (2nd year)

CAD MODELING

This course was about the introduction of CAD software to the product design students. It was a 2 week long course.


The intent of this course was to make product design students understand how to visually represent their concept/product, it covered topics like modeling, rendering and 3D printing. Students used software like **AutoCAD fusion 360 and Blender 3D.**



Technical drawing & renders of charger, lotion bottle and Guitar by Karma Sonam



Pool side chair 3d modeling & render by Ritika Malik



Chess Queen for 3d printing by Prachi Jain, Faucet by Preeti Yadav, Hinge by Hemang



Detailed Ice Tray by Prachi Jain, Digital clock by Puru Raj & Screwdriver by Preeti Yadav





All batches 3rd year

SEMIOTICS

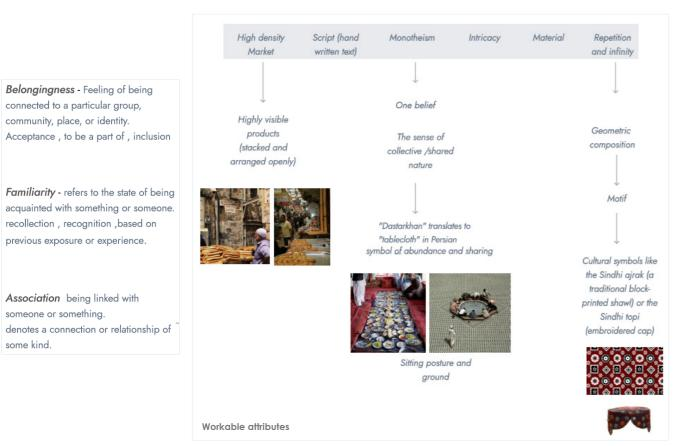
PACKAGING DESIGN THAT INVOKES SENSE OF BELONGING (Karan, Yuktarth, Reefah)

Cucina Bella an Italian restaurant settled in Italy, finds itself surrounded by a neighborhood predominated by the presence of Pakistani immigrants, who also happen to be its main clientele. It is eager to create a warm and welcoming atmosphere that resonates with its Pakistani

customers. Semiotic interventions included: advertisement, poster/ billboards, menu redesign, package design, type of fabric used (textile). Italian food packaging tends to prioritize simplicity and elegance in design.

Labels and packaging are often minimalist, with clean lines, bold typography, and classic color schemes. Pakistani food packet packaging is characterized by vibrant designs and traditional artwork, often featuring floral motifs and geometric.

To cultivate an environment where non-natives can experience a sense of belonging at the native restaurant. Designing a package that evokes a sense of belonging for Pakistani immigrants in an Italian restaurant, despite serving traditional Italian cuisine.



Italian packaging vs Pakistani packaging







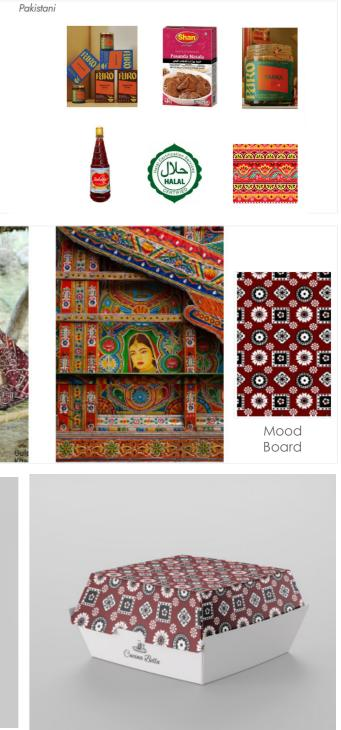




Final packaging that evokes a sense of belonging for Pakistani immigrants in an Italian restaurant

some kind

Faculty Guide: Binil Mohan PD, IXD, IDD, ICD(3rd yr)



SEMIOTICS OF RETIRED TECHNOLOGY ADVERTISEMENTS (by Kirthana)

This activity attempts to deconstruct the quality of consumer technology advertisements from the past few decades through the lenses of semiotics. The second part deals with using the syntax derived to construct an advertisement for a new piece of consumer technology.

The APF Imagination Machine was released as a two-part system consisting of a home video game console and a docking bay with a typewriter keyboard and tape drive. The notion of being able to 'do more' as advertised here is a significant indicator of the time's emphasis on democratization of personal computers. It embodies the cultural values of the late 1970s and society's fascination with computing and its potential to expand human creativity.

This advertisement was rolled out in the late 1970s. The use of an apple to signify simplicity amidst the heavy copywriting work in personal computer ads otherwise served as a bold move to establish what apple was up-to. **The stark contrast and perfectly shaped apple introduces a sense of familiarity and comfort reflective of the company's philosophy.**



Introducing Apple II, the personal computer.

It can paint like Kandinski, play like Paderewski, and teach you who both of them are.

At noon today your authorized Apple dealer will unveil the new Apple Bios Resonal Computer You'll want to be there. Because you're new resen- or heard- anything quite like it.

The rhyme implied with 'Kandinsky' and 'Paderewski', references from unrelated fields signifies the extent of possibilities with personal computers. The rhyme in particular increases the bandwidth of possibility. The symbolism employed in this advertisement through Wassily Kandinsky and Ignacy Jan Paderewski is multidimensional. It implies a sense of mastery and skill that computers can simulate. Ability to teach implies a user-friendly behavior of the computer itself. Perhaps it also extends to connote the creative nature of tasks that one could accomplish with Apple's personal computers.

Interdisciplinary Design (2nd year)

GRAPHIC DESIGN STUDIO

The Graphic Design Studio course, spanning a two week period, provided interdisciplinary design students with a solid foundation in graphic design principles and practices.

One of the key focuses of the course was on **abstraction – the** process of distilling objects and concepts into simplified forms. Through exercises that involved


angles and perspectives, students learned to broaden their thinking. By translating complex abstractions into simple yet impactful visual representations, students polished their creative thinking skills and learned **how** to communicate complex ideas with minimalistic design elements.

Students were tasked with redesigning these logos according to the design aesthetics of the 1950s and speculating abstracting objects from various how they might look in the year 2050.

This exercise encouraged students to think critically about the evolution of design and anticipate future trends, thus providing students with a well-rounded understanding of graphic design principles and practices, while also fostering creativity, critical thinking, and strategic design thinking.

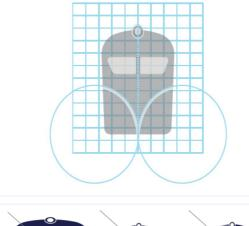


PUMA Redesign Logo: Puma new logo in 1950s & 2050s redesign by Shreyash Litoria



DISCORD logo Redesign: aesthetics of 1950s & 2050s by Rashi Bhagre







Icon construction & Usage of logo



Icon construction & redesigning IRCTC logo redesign by Rashi Bhagre

Faculty Guide: Swapnil Saxena IDD 2nd year



Ensure optimal visibility & impact of logo

B.Tech & BCA (1st year)

DESIGN THINKING

JKBUZZ: JKLU's

Communication App (By Pratham Bansal, Manan Rathi, Prakhar Agrawal, Shrey Chechani, Priyanshi Mehta, Tanveer Kanderiya, Yoaesh Mahawar) B.tech

In our Design Thinking course, we learned various important skills for creating innovative solutions. One of these skills was empathy, where we tried to understand the users' needs better by putting ourselves in their shoes. User research helped us understand the importance of designing things with the user in mind.



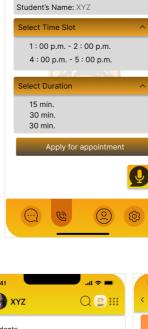


'Our app was not just about making communication more convenient, but also about creating a sense of connection and community among all the individuals at the university.'



Larger file than 1GB option to upload here

> Book a Doubtroom appointment select time slot and duration time in your app



9:41


🐊 xyz

Faculty: ABC

Course: AS1108 Maths

DoubtRoom Appointment

Q 29



name inspired the buzzing environment on campus."

App login for students and settings page for account

Next, we entered the ideation phase, where we used our creativity to come up with ideas for ways to improve communication within JKLU. It was important that we came up with ideas that would address the diverse needs of every person on campus. We took inspiration from honeybees, as they always live and thrive together in a community. So, we made the app's logo based on a beehive and named it JKBuzz.



Faculty Guide: Renu Bhagwat B.Tech, BCA (2nd Sem)

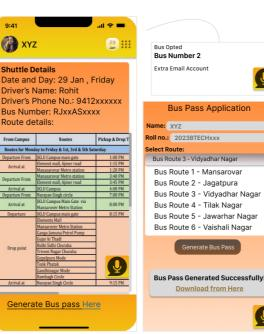


Mess menu, feedback & purchase options

To make our ideas a reality, we engaged in prototyping, using tools like Figma to create visual representations of our concepts. These prototypes allowed us to test our ideas and get feedback, making sure that the final product would effectively meet the needs of our users.

Throughout this process, we recognized the importance of creating a communication app that would benefit every person on the university campus. By applying Design Thinking skills like empathy, user research, ideation, and prototyping, we were able to develop JKBUZZ.

JK Buzz into a tool that would enhance communication and foster a stronger sense of community



within JKLU. Transportation menu, Buss pass and user profile



'Exposure to NaPanta app which was literally saving farmer's life from immoral business practices of vendors, distributors & even nature's fury, reshaped our understanding of design thinking profoundly.'

ROZANA

JKLU's Everyday need's App (By: Anjisht Amritanshu, Baldish, Indrajit Roy, Kartik Khanna)

The team's inception during the Wednesday Design Thinking Class involved myself and Indrajit, later expanding with Kartik and Baldish joining our ranks.

Class sessions were divided between theory and practical application, including surveys and brainstorming. Exposure to the NaPanta app reshaped our understanding of design thinking profoundly. Survey development and frontend design efforts ensued, transitioning from high-fidelity to meticulous low-fidelity prototypes.







🗿 JK lakshmipat University 🗸

lainur Raiasthan

Our Concepts





ROZANA: Home page, exciting offers exclusive to JKLU to students, staff & faculties





CCD

Special N

Induige in our chicken, fresh crafted to creater

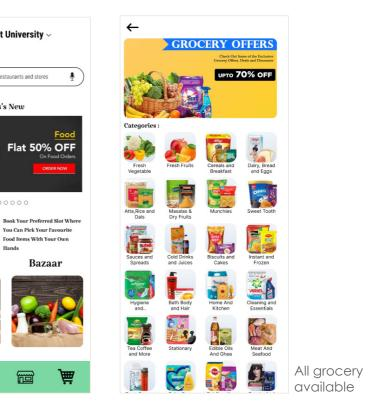
₹99

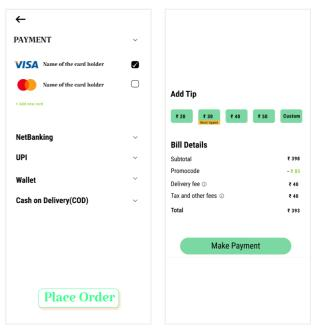


where tender noodles meet flavorful chicken an risp veggies in a harmonious fusion of taste and exture, offering a delightful culinary journey in every bite. -Customise Add To Cart

Mysterious Hakka Noodles

All nearby restraurants: food items & customisations





Payment page & placing order

Off the Clock **VARUN SINGH** PARIHAR

Furniture design specialist who honed skills through education at IICD, Jaipur, and NID, Ahmedabad. Varun Parihar is currently shaping his sustainable brand Kinoku that draws its inspiration from the Japanese word 'Kinoka,' symbolizing the lingering fragrance of wood.

1. Introduce yourself briefly and talk about your journey as a designer.

I'm an industrial designer embarking on a journey in product and furniture design. My passion for art and design ignited at a young age. My foundation for design was laid at the Indian Institute of Crafts and Design (IICD), Jaipur, and it sparked my interest in harmonizing handicraft techniques with technology. This passion flourished during my post-graduation at the National Institute of Design (NID), Ahmedabad, where I specialized in Industrial design. Joining Godrej Consumer Products Ltd. post-NID was a pivotal moment. Here, I contributed to new Innovation projects for India and global markets. My motivation has always been

to blend aesthetics, technology, functionality, and human factors to create meaningful products and brand experiences. This diverse experience has honed my skills and provided me with a unique perspective that I bring to all my projects. I am excited to explore new design avenues and continue makina a meaninaful impact through my work and my brand "Kinoku".

2. What do you find exciting about design?

Design excites me on many levels! Creating something new and innovative, be it a product, furniture, or user experience, is thrilling. Problem-solving in design challenges me to find creative solutions to complex problems. Seeing designs positively impact people's lives is rewarding. Overall, blending creativity with functionality to make a tangible difference in the world excites me most about design.

3. What is your motivation for the projects you take on?

My motivation is to create impactful designs, solving real-world problems and improving lives. Whether enhancing furniture or creating user-friendly products, I aim to make a positive difference. I'm inspired to push boundaries, connect with people, and continually grow as a designer.

4. Has digital imposition lessened manual curiosity or improved performance?

The digital age has revolutionized design and creativity, offering efficiencies while raising concerns about reduced curiosity and hands-on skills among students. Yet, digital tools can also augment learning

and creativity. They provide vast resources, enable rapid prototyping, foster global collaboration, and bridge the gap between concept and realization. How these tools are integrated into learning determines their impact, potentially enhancing students' creativity, problem-solving, and overall performance.

Meanwhile, handcrafted work retains significance, valued for its charm and authenticity. Digital tech complements handmade items, preserving tradition while enhancing their appeal and relevance.

5. How do you think design has

"Today, design educators are tasked with integrating traditional design principles with modern practices to provide students with a comprehensive skill set for the digital age."

Design has transformed, blending traditional and modern elements amid globalization. Sustainability and inclusivity are emphasized, yielding environmentally friendly, accessible designs. This reflects a global awareness of social and environmental issues, promoting functional and socially responsible solutions. Overall, this evolution fosters diversity and innovation, underscoring the importance of cultural understanding in creating designs for diverse.

6. What approach do you think the educators of design should have today?





@kinoku.in





evolved across cultures?

with integrating traditional design principles with modern practices

to provide students with a comprehensive skill set for the digital age. This includes incorporating digital tools and software into the curriculum to enhance students' technical proficiency.

Educators must stress sustainable practices, encourage collaboration, and teach cultural sensitivity while nurturing creativity in design education.

Exposure to the concept of "failing fast" is essential in design education. This will encourages students to take risks, experiment with new ideas, and embrace failure as a learning opportunity. By learning from failure and iterating quickly, students can develop more innovative and successful designs.

MEET OUR JURORS



Dhyan Suman

Entrepreneur | IITB IDC | NID Noida, Uttar Pradesh, India

A User Experience Designer with experience of 11 years in the field of Design and Co-Founder of Team BodySculpt, Dhyam Suman is NID alumni and did his PG from IIT(Bombay). He has worked as Chief Designer at Samsung Electronics, as Senior Manager interaction design at Info Edge India Ltd, as Sr. UX designer, as visiting faculty at National Institute of Design, as User Experience Designer at LUMIUM and as a Design Consultant at Nokia.

Taru Joshi

UX Designer, Research & Strategy | Adobe User Experience designer, Industrial designer 8+ years experience

With 8+ years experience working as an Interaction Designer across domains with alobal brands, Taru Joshi's endeavours are towards understanding new technologies and digital contexts, making consumer ecosystems less complex and relatable to their real worlds.

Currently working at JP Morgan & Chase Co, ex Adobe as UX Designer (Research and Strategy), Also awarded Schmidt MacArthur Feloowship in 2014. I have worked at Frog Design, India (Founding Team - India) as Senior Interaction Designer, Publicis.Sapient as Senior Associate Art Director and Ernst & Young Pvt Ltd as Business Analyst.

Monalisa Thakur

Product designer | NID

Monalisa holds a M.Des in New Media Design from NID and a B.E in Electronics and Communication from GTU, Gujarat. She has worked as an Engineering Apprentice at Space Application Center (ISRO), as an Interaction Desian Intern at Holosuit Pvt Ltd and El lab, IIT-Guwahati & Interaction Designer at Poetics Studio to name a few.

RECOMMENDATIONS

BOOK

Renowned for her unique colorful paintings and hand lettering, Lisa Congdon is now sharing some of her secrets to success in a new book. A leading artist, Lisa is known all over the world for her distinctive artworks with clients including MoMA, REI, Harvard University, Martha Stewart Living, Chronicle Books and Random House Publishing, among many others.



HE ESSENTIAL GUIDE

Find Your Artistic Voice: The **Essential Guide to Working Your Creative Magic** By Lisa Congdon

PODCAST **DESIGN THIS WAY** Made by Kawal Oberoi

Designed this way podcast is an initiative to start candid conversations with designers and other creative folks, to bring out the stories about the realities of living a creative life. Not just the stories of courage, hard work and success but also the stories of mistakes, rejections and doubts. These wide-ranging conversations also reveal the diversity of thoughts, practices and opinions that exist in the creative world.

> @ @itsdesignedthisway designedthisway.com

Collaborate

Designed and edited by Swarnima Dwivedi (Special thanks to IoD faculty, staff members and students across all batches)